Information Retrieval and Latent Semantic Analysis

Mausam

(Based on slides of W. Arms, Dan Jurafsky, Thomas Hofmann, Ata Kaban, Chris Manning, Melanie Martin)

Unstructured data in 1620

- Which plays of Shakespeare contain the words *Brutus* AND *Caesar* but NOT *Calpurnia*?
- One could grep all of Shakespeare's plays for *Brutus* and *Caesar,* then strip out lines containing *Calpurnia*?
- Why is that not the answer?
 - Slow (for large corpora)
 - <u>NOT</u> Calpurnia is non-trivial
 - Other operations (e.g., find the word *Romans* near *countrymen*) not feasible
 - Ranked retrieval (best documents to return)
 - Studied in information retrieval.

Term-document incidence matrices

	Antony and Cleopatra	Julius Caesar	The Tempest	Hamlet	Othello	Macbeth
Antony	1	1	0	0	0	1
Brutus	1	1	0	1	0	0
Caesar	1	1	0	1	1	1
Calpurnia	0	1	0	0	0	0
Cleopatra	1	0 🔪	0	0	0	0
mercy	1	0	1	1	1	1
worser	1	0	1	1	1	0
Brutus AND Caesar BUT NOT Calpurnia				1 if play contains word, 0 otherwise		

Incidence vectors

- So we have a 0/1 vector for each term.
- To answer query: take the vectors for *Brutus, Caesar* and *Calpurnia* (complemented) → bitwise
 AND.
 - 110100 AND
 - 110111 AND
 - 101111 =
 - 100100

	Antony and Cleopatra	Julius Caesar	The Tempest	Hamlet	Othello	Macbeth
Antony	1	1	0	0	0	1
Brutus	1	1	0	1	0	0
Caesar	1	1	0	1	1	1
Calpurnia	0	1	0	0	0	0
Cleopatra	1	0	0	0	0	0
mercy	1	0	1	1	1	1
worser	1	0	1	1	1	0

Answers to query

•Antony and Cleopatra, Act III, Scene ii

Agrippa [Aside to DOMITIUS ENOBARBUS]: Why, Enobarbus,

When Antony found Julius *Caesar* dead, He cried almost to roaring; and he wept When at Philippi he found *Brutus* slain.

•Hamlet, Act III, Scene ii

Lord Polonius: I did enact Julius **Caesar** I was killed i' the Capitol; **Brutus** killed me.



- Consider the number of occurrences of a term in a document:
 - Each document is a count vector in $\mathbb{N}^{|V|}$: a column below

	Antony and Cleopatra	Julius Caesar	The Tempest	Hamlet	Othello	Macbeth
Antony	157	73	0	0	0	0
Brutus	4	157	0	1	0	0
Caesar	232	227	0	2	1	1
Calpurnia	0	10	0	0	0	0
Cleopatra	57	0	0	0	0	0
mercy	2	0	3	5	5	1
worser	2	0	1	1	1	0

tf-idf weighting

• The tf-idf weight of a term is the product of its tf weight and its idf weight.

$$w_{t,d} = \frac{tf_{td}(1 + \log(N/n_t))}{\sqrt{\sum_{k=1}^{T} (tf_{kd})^2 [1 + \log(N/n_k)]^2}}$$

- Best known weighting scheme in information retrieval
 - Note: the "-" in tf-idf is a hyphen, not a minus sign!
 - Alternative names: tf.idf, tf x idf
- Increases with the number of occurrences within a document
- Increases with the rarity of the term in the collection

Final ranking of documents for a query

Score(q,d) = $\mathring{a}_{t\hat{i} q \zeta d}$ tf.idf_{t,d}

Binary \rightarrow count \rightarrow weight matrix

	Antony and Cleopatra	Julius Caesar	The Tempest	Hamlet	Othello	Macbeth
Antony	5.25	3.18	0	0	0	0.35
Brutus	1.21	6.1	0	1	0	0
Caesar	8.59	2.54	0	1.51	0.25	0
Calpurnia	0	1.54	0	0	0	0
Cleopatra	2.85	0	0	0	0	0
mercy	1.51	0	1.9	0.12	5.25	0.88
worser	1.37	0	0.11	4.15	0.25	1.95

Each document is now represented by a real-valued vector of tf-idf weights $\in \mathbb{R}^{|V|}$

Documents as vectors

- Now we have a |V|-dimensional vector space
- Terms are axes of the space
- Documents are points or vectors in this space
- Very high-dimensional: tens of millions of dimensions when you apply this to a web search engine
- These are very sparse vectors most entries are zero

Queries as vectors

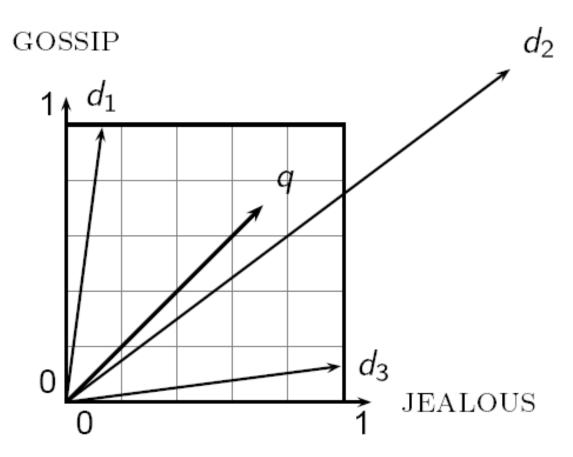
- <u>Key idea 1</u>: Do the same for queries: represent them as vectors in the space
- <u>Key idea 2</u>: Rank documents according to their proximity to the query in this space
- proximity = similarity of vectors
- proximity ≈ inverse of distance
- Recall: We do this because we want to get away from the you're-either-in-or-out Boolean model
- Instead: rank more relevant documents higher than less relevant documents

Formalizing vector space proximity

- First cut: distance between two points
 - (= distance between the end points of the two vectors)
- Euclidean distance?
- Euclidean distance is a bad idea . . .
- . . . because Euclidean distance is large for vectors of different lengths.

Why distance is a bad idea (if scores are not normalized)

The Euclidean distance between q and $\vec{d_2}$ is large even though the distribution of terms in the query \vec{q} and the distribution of terms in the document \vec{d}_2 are very similar.



Use angle instead of distance

- "SemanticallyThought experiment: take a document d and append it to itself. Call this document d'.
- " d and d' have the same content
- The Euclidean distance between the two documents can be quite large
- The angle between the two documents is 0, corresponding to maximal similarity.
- Key idea: Rank documents according to angle with query.

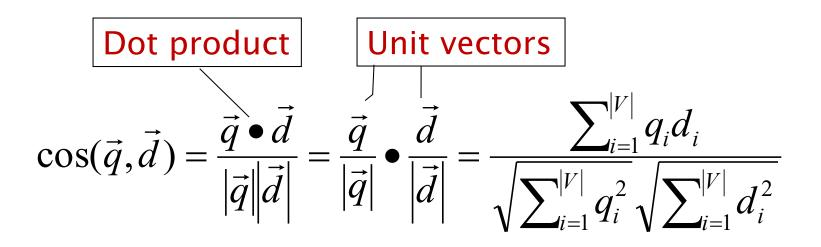
From angles to cosines

- The following two notions are equivalent.
 - Rank documents in <u>increasing</u> order of the angle between query and document
 - Rank documents in <u>decreasing</u> order of cosine(query,document)
- Cosine is a monotonically decreasing function for the interval [0°, 180°]

Length normalization

- A vector can be (length-) normalized by dividing each of its components by its length – for this we use the L₂ norm: $\|\vec{x}\|_2 = \sqrt{\sum_i x_i^2}$
- Dividing a vector by its L₂ norm makes it a unit (length) vector (on surface of unit hypersphere)
- Effect on the two documents d and d' (d appended to itself) from earlier slide: they have identical vectors after length-normalization.
 - Long and short documents now have comparable weights

cosine(query,document)



 q_i is the tf-idf weight of term *i* in the query d_i is the tf-idf weight of term *i* in the document

 $\cos(\vec{q}, \vec{d})$ is the cosine similarity of \vec{q} and \vec{d} ... or, equivalently, the cosine of the angle between \vec{q} and \vec{d} .

Similarity Measures Compared

 $|Q \cap D|$ $2\frac{|Q \cap D|}{|Q| + |D|}$ $Q \cap D$ $Q \cup D$ $Q \cap D$ $\overline{|Q|^{\frac{1}{2}} \times |D|^{\frac{1}{2}}}$ $Q \cap D$ $\min(|Q|, |D|)$ Simple matching (coordination level match)

Dice's Coefficient

Jaccard's Coefficient

Cosine Coefficient (what we studied)

Overlap Coefficient

Summary – vector space ranking

- Represent the query as a weighted tf-idf vector
- Represent each document as a weighted tf-idf vector
- Compute the cosine similarity score for the query vector and each document vector
- Rank documents with respect to the query by score
- Return the top K (e.g., K = 10) to the user

Evaluating ranked results: Mean Reciprocal Rank (only 1 correct)

- •1 N
- 2 R
- 3 N
- •4 N
- 5 N
- •6 N
- 7 N
- •8 N
- •9 N
- •10 N

Assume 10 rel docs in collection

Evaluating ranked results: Mean Avg Precision (multiple correct)

- •1 R
- 2 N
- 3 N
- •4 R
- •5 R
- •6 N
- •7 R
- •8 N
- •9 N
- •10 N

Assume 10 rel docs in collection

Common evaluation measure...

- Mean average precision (MAP)
 - AP: Average of the precision value obtained for the top k documents, each time a relevant doc is retrieved
 - Avoids interpolation, use of fixed recall levels
 - Does weight most accuracy of top returned results
 - MAP for set of queries is arithmetic average of APs
 - Macro-averaging: each query counts equally

Problems



- <u>Synonyms</u>: separate words that have the same meaning.
 - E.g. 'car' & 'automobile'
 - They tend to reduce recall
- <u>Polysems</u>: words with multiple meanings
 - E.g. 'Java'
 - They tend to reduce precision
- → The problem is more general: there is a disconnect between <u>topics</u> and <u>words</u>

• '... a more appropriate model should consider some *conceptual* dimensions instead of words.' (Gardenfors)

Latent Semantic Analysis (LSA)

- LSA aims to discover something about the <u>meaning</u> behind the words; about the <u>topics</u> in the documents.
- What is the difference between topics and words?
 - Words are observable
 - Topics are not. They are <u>latent</u>.
- How to find out topics from the words in an automatic way?
 - We can imagine them as a compression of words
 - A combination of words
 - Try to formalise this

Matrix Factorization

$\Box A(m^*n) = U(m^*k) V(k^*n)$

Convert terms and documents to points in kdimensional space

□ Low-rank approximation

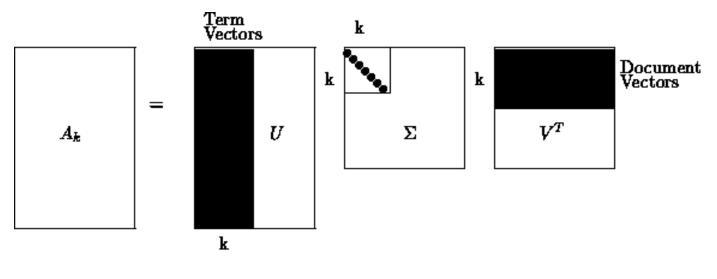
Latent Semantic Analysis

• Singular Value Decomposition (SVD)

- $\Box A(m^*n) = U(m^*r) E(r^*r) V(r^*n)$
- $\square \text{ Keep only } k \text{ eigen values from } E$
 - A(m*n) = U(m*k) E(k*k) V(k*n)
- Convert terms and documents to points in kdimensional space
 - □ Low-rank approximation

Latent Semantic Analysis

- Singular Value Decomposition {A}={U}{S}{V}^T
- Dimension Reduction {~A}~={~U}{~S}{~V}^T



гхг

Latent Semantic Analysis

- LSA puts documents together even if they don't have common words if
 - The docs share frequently co-occurring terms
- Disadvantages:
 - Statistical foundation is missing

Probabilistic LSA addresses this concern! A famous model is LDA (Latent Dirichlet Allocation) but we won't study it in the course!

The William Randolph Hearst Foundation will give \$1.25 million to Lincoln Center, Metropolitan Opera Co., New York Philharmonic and Juilliard School. "Our board felt that we had a real opportunity to make a mark on the future of the performing arts with these grants an act every bit as important as our traditional areas of support in health, medical research, education and the social services," Hearst Foundation President Randolph A. Hearst said Monday in announcing the grants. Lincoln Center's share will be \$200,000 for its new building, which will house young artists and provide new public facilities. The Metropolitan Opera Co. and New York Philharmonic will receive \$400,000 each. The Juilliard School, where music and the performing arts are taught, will get \$250,000. The Hearst Foundation, a leading supporter of the Lincoln Center Consolidated Corporate Fund, will make its usual annual \$100,000 donation, too.